


V.I. Office of Disaster Recovery

All Funds Executive Dashboard

As of July 30, 2024



FEDERAL DISASTER ASSISTANCE GRANTS

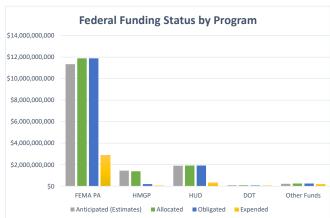
May - 2024

FEDERAL DISASTER ASSISTANCE GRANTS SUMMARY

Funding Sources Anticipated (Estimates) Allocated Obligated Expended \$11,345,000,000 FEMA PA \$2,878,554,746 \$11,885,628,126 \$11,885,628,126 HMGP \$1,450,000,000 \$1,384,484,648 \$197,095,913 \$50,275,751 HUD \$1,900,000,000 \$1,917,330,884 \$1,917,330,880 \$335,241,226 DOT \$85,000,000 \$80,536,756 \$68,889,206 \$62,635,791 \$220,000,000 Other Funds \$251,115,456 \$251,115,456 \$180,733,231 \$15,000,000,000 \$3,507,440,745 TOTAL \$15,519,095,869 \$14,320,059,580

1





% of Obligated Funds

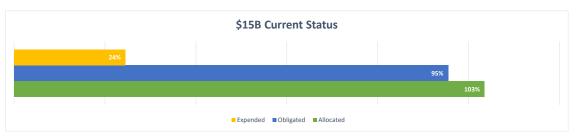
Expended

24.2%

25.5%

17.5%

90.9%



FEMA PA FUNDING BY DISASTER

Disaster Code	Sum o	f Obligated Amount	Sum of Expended Amount	
4335	\$	67,211,730.91	\$	25,626,285.85
4340	\$	8,060,245,299.92	\$	2,852,492,069.49
Grand Total	Ś	8.127.457.030.83	Ś	2.878.118.355.34

FEMA PA - OBLIGATED AMOUNT BY DAMAGE CATEGORY

				Sum of Funds Remaining to b
Damage Category	Sum of Ob	ligated Amount	Sum of Expended Amount	Disbursed
A - Debris Removal		141,805,152.07	87,837,486.52	53,967,665.55
B - Protective Measures		1,729,503,995.40	1,530,810,322.82	198,693,672.58
E - Public Buildings		3,948,156,450.37	166,656,701.41	3,781,499,748.96
F - Public Utilities		1,172,668,388.56	749,658,201.23	423,010,187.33
G - Recreational or Other		32,832,928.43	10,033,701.69	22,799,226.74
Z - State Management		1,037,923,243.70	326,701,320.76	711,221,922.94
C - Roads & Bridges		64,566,872.30	6,420,620.91	58,146,251.39
Grand Total	\$	8,127,457,030.83	\$ 2,878,118,355.34	\$ 5,249,338,675.49

2